

Impact of COVID-19 on Small Businesses in Canada

Release date: May 11, 2020



Statistique Canada



How to obtain more information

For information about this product or the wide range of services and data available from Statistics Canada, visit our website, www.statcan.gc.ca.

You can also contact us by

Email at STATCAN.infostats-infostats.STATCAN@canada.ca

Telephone, from Monday to Friday, 8:30 a.m. to 4:30 p.m., at the following numbers:

•	Statistical Information Service	1-800-263-1136
•	National telecommunications device for the hearing impaired	1-800-363-7629
•	Fax line	1-514-283-9350

Depository Services Program

Inquiries line
 Fax line
 1-800-635-7943
 1-800-565-7757

Standards of service to the public

Statistics Canada is committed to serving its clients in a prompt, reliable and courteous manner. To this end, Statistics Canada has developed standards of service that its employees observe. To obtain a copy of these service standards, please contact Statistics Canada toll-free at 1-800-263-1136. The service standards are also published on www.statcan.gc.ca under "Contact us" > "Standards of service to the public".

Note of appreciation

Canada owes the success of its statistical system to a long-standing partnership between Statistics Canada, the citizens of Canada, its businesses, governments and other institutions. Accurate and timely statistical information could not be produced without their continued co-operation and goodwill.

Published by authority of the Minister responsible for Statistics Canada

© Her Majesty the Queen in Right of Canada as represented by the Minister of Industry, 2020

All rights reserved. Use of this publication is governed by the Statistics Canada Open Licence Agreement.

An HTML version is also available.

Cette publication est aussi disponible en français.



The Canadian economy changed dramatically in March 2020 as a result of COVID-19 and the situation has had a profound impact on the ability of businesses in Canada to operate. In order to better understand the impact of COVID-19 on businesses, employers and employees, communities and our economy, Statistics Canada and the Canadian Chamber of Commerce collaborated to launch the Canadian Survey on Business Conditions.

Fully cognisant of the extreme challenges that businesses in Canada are currently facing as a result of this crisis, our innovative partnership with the Chamber was essential to leverage their extensive network to reach out to businesses across Canada to complete this survey. As a result of this collaborative effort, we were able to collect this mutually beneficial data to inform decision making and minimize response burden on businesses in Canada through this streamlined effort.

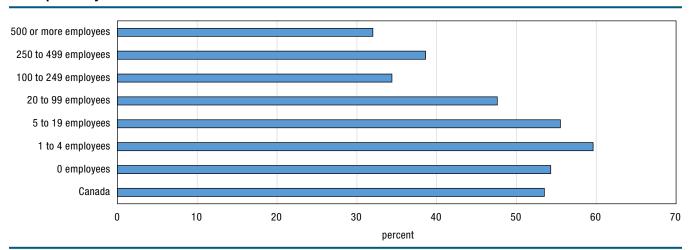
While the majority of businesses in Canada have been impacted by the COVID-19 pandemic it appears that small businesses have been hit particularly hard by this crisis.

For information on support measures please visit Canada's COVID-19 Economic Response Plan.

Revenues: Small businesses were more likely than those with 100+ employees to report that their revenues from Q1-2020 were down by 20% or more from 01-2019

32.0% of businesses with 500 or more employees reported declines in revenue of 20% or more. This figure almost doubles for smaller businesses where nearly 60% of those with 1 to 4 employees and nearly 56% of those with 5 to 19 employees reported declines in revenue 20% or more.

Chart 1
Percentage of businesses that reported their revenues from the first quarter of 2020 were down by 20% or more from the same quarter a year earlier



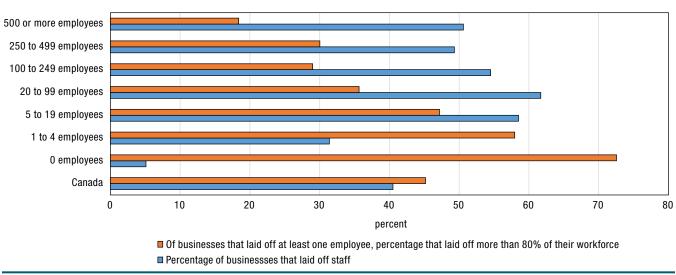
Note: Employment levels were self-reported by respondents. Respondents were asked to exclude business owners, contract workers, and other personnel who would not receive a T4. Sources: Canadian Survey on Business Conditions: Impact of COVID-19 on businesses in Canada, March 2020 (Table 33-10-0234-01).

Layoffs: Small businesses with less than 100 employees that laid off at least one employee, were more likely to have laid off more than 80% of their workforce

Nationally, nearly 41% of businesses reported that they laid off staff. Of those businesses that laid off at least one employee, 45% laid off 80% or more of their workforce.

47% of small businesses with 5 to 19 employees that laid off at least one employee, laid off 80% or more of their staff. In comparison, 18% of businesses with 500+ employees and nearly 30% of businesses with 100+ employees that laid off at least one employee, laid off 80% or more of their staff.

Chart 2 Staffing changes and staff layoffs greater than 80%



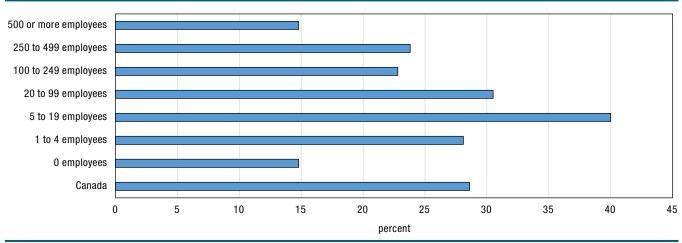
Note: Employment levels were self-reported by respondents. Respondents were asked to exclude business owners, contract workers, and other personnel who would not receive a T4. Sources: Canadian Survey on Business Conditions: Impact of COVID-19 on businesses in Canada, March 2020 (Tables 33-10-0231-01 and 33-10-0232-01).

Credit: Small businesses were more likely to request credit from financial institutions to cover operating costs due to COVID-19

40% of small businesses with 5 to 19 employees reported that they requested credit from a financial institution, while nearly 31% of small businesses with 20 to 99 employees requested credit from a financial institution.

These types of small businesses were most likely to request credit to cover operating costs due to revenue shortfalls caused by COVID-19, in comparison to larger enterprises that responded to the survey.

Chart 3
Percentage of businesses that requested credit from a financial institution



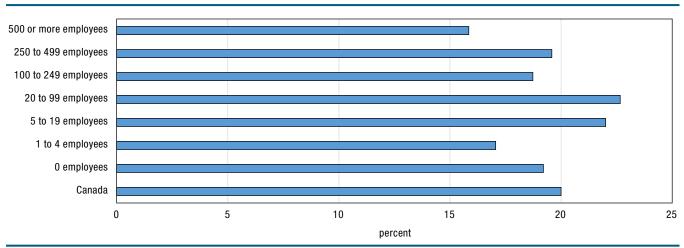
Note: Employment levels were self-reported by respondents. Respondents were asked to exclude business owners, contract workers, and other personnel who would not receive a T4. Sources: Canadian Survey on Business Conditions: Impact of COVID-19 on businesses in Canada, March 2020 (Table 33-10-0241-01).



In terms of businesses that pay rent, 20% reported that they had their rent deferred.

In comparison, 22% of businesses with 5 to 19 employees and nearly 23% of businesses with 20 to 99 employees had their rent deferred.

Chart 4
Of businesses that paid rent, percent of businesses that had their rent payments deferred



Note: Employment levels were self-reported by respondents. Respondents were asked to exclude business owners, contract workers, and other personnel who would not receive a T4. Sources: Canadian Survey on Business Conditions: Impact of COVID-19 on businesses in Canada, March 2020 (Table 33-10-0242-01).

Methodology

From April 3 to 24, 2020, representatives from more than 12,600 businesses visited Statistics Canada's website and took part in the online questionnaire about how COVID-19 is affecting their business.

Please note that unlike other surveys conducted by Statistics Canada, crowdsourcing data are not collected using a probability-based sample design. As a result, the findings reported cannot be applied to the overall Canadian economy.

Notes

Statistics Canada - Canadian Survey on Business Conditions: Impact of COVID-19 on businesses in Canada, March 2020

<u>Canada's COVID-19 Economic Response Plan</u>: https://www.canada.ca/en/department-finance/economic-response-plan.html#businesses