# Aboriginal peoples in Canada: Key results from the 2016 Census

Released at 8:30 a.m. Eastern time in The Daily, Wednesday, October 25, 2017

Today, Statistics Canada is releasing its first results on First Nations people, Métis and Inuit from the 2016 Census of Population. Information about past and future releases from the census can be found through the 2016 Census Program release schedule.

Aboriginal peoples have lived in what is now Canada long before the arrival of the first European settlers. Indeed, the history of Canada would be incomplete without the stories of First Nations people, Métis and Inuit. The same is true of its future.

Past censuses have emphasized two key characteristics of the Aboriginal population: that Aboriginal peoples are both young in age and growing in number. The 2016 Census reaffirmed these trends. New data also reveal both the changing nature and the diversity of the First Nations, Métis and Inuit populations.

In 2016, there were 1,673,785 Aboriginal people in Canada, accounting for 4.9% of the total population. This was up from 3.8% in 2006 and 2.8% in 1996.

Since 2006, the Aboriginal population has grown by 42.5%—more than four times the growth rate of the non-Aboriginal population over the same period. According to population projections, the number of Aboriginal people will continue to grow quickly. In the next two decades, the Aboriginal population is likely to exceed 2.5 million persons.

Two main factors have contributed to the growing Aboriginal population: the first is natural growth, which includes increased life expectancy and relatively high fertility rates; the second factor relates to changes in self-reported identification. Put simply, more people are newly identifying as Aboriginal on the census—a continuation of a trend over time.

The First Nations, Métis and Inuit populations continue to be significantly younger than the non-Aboriginal population, with proportionally more children and youth and fewer seniors. However, they too are aging—in 2016, those 65 years of age and older accounted for a larger share of the Aboriginal population than in the past.

The data provide a portrait of the rich diversity of First Nations, Métis and Inuit populations. More than 70 Aboriginal languages were reported in the 2016 Census. Growth was observed in the Aboriginal population in urban areas, as well as First Nations people living on reserve and Inuit in Inuit Nunangat. Aboriginal children were more likely to live in a variety of family settings, such as multi-generational homes, where both parents and grandparents are present.

# Rapid population growth among First Nations people, Métis and Inuit

The Aboriginal peoples of Canada—First Nations people, Métis and Inuit—include a diverse range of histories, cultures and languages.

The First Nations population—including both those who are registered or treaty Indians under the *Indian Act* and those who are not—grew by 39.3% from 2006 to reach 977,230 people in 2016.

The Métis population (587,545) had the largest increase of any of the groups over the 10-year span, rising 51.2% from 2006 to 2016.

The Inuit population (65,025) grew by 29.1% from 2006 to 2016.

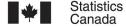




Table 1
Aboriginal identity population, Canada, 2016

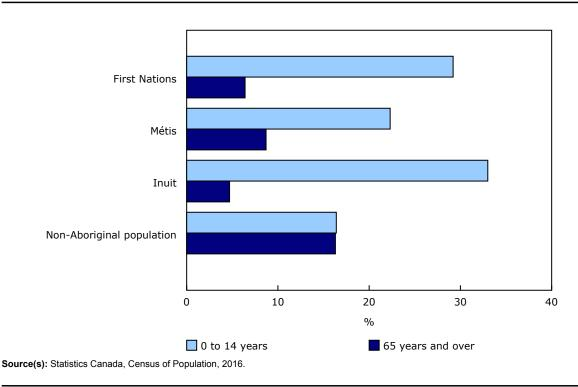
	Number	%
Total Aboriginal identity population	1,673,785	100.0
First Nations	977,230	58.4
Métis	587,545	35.1
Inuit	65,025	3.9
Multiple Aboriginal identities	21,310	1.3
Aboriginal identities not included elsewhere	22,670	1.4

**Note(s):** For more information, please refer to definitions, concepts and methods at the end of the article. **Source(s):** Statistics Canada, Census of Population, 2016.

# The Aboriginal population is young but also aging

The Aboriginal population is young. The average age of the Aboriginal population was 32.1 years in 2016—almost a decade younger than the non-Aboriginal population (40.9 years).

Chart 1 Share (in percentage) of the population aged 0 to 14 years and 65 years and over by Aboriginal identity, Canada, 2016



As shown in the 2016 Census release on age and sex, seniors outnumbered children for the first time in Canada. This was not the case among Aboriginal peoples.

Around one-third of First Nations people (29.2%) were 14 years of age or younger in 2016—over four times the proportion of those 65 years of age and older (6.4%). For Métis, 22.3% of the population was 14 years of age or younger, compared with 8.7% who were 65 years of age and older. Among Inuit, one-third (33.0%) were 14 years of age or younger, while 4.7% were 65 years of age and older.

While the Aboriginal population is younger than the rest of the population in Canada, it is also aging. In 2006, 4.8% of the Aboriginal population was 65 years of age and older; by 2016, this proportion had risen to 7.3%. According to population projections, the proportion of the First Nations, Métis and Inuit populations 65 years of age and older could more than double by 2036.

## First Nations population growing both on and off reserve

First Nations people possess a rich cultural heritage of diverse languages, histories and homelands. There are more than 600 unique First Nations/Indian Bands in Canada. The First Nations population includes those who are members of a First Nation/Indian Band and those who are not, as well as those with and without registered or treaty Indian status under the *Indian Act*.

The number of First Nations people with registered or treaty Indian status rose by 30.8% from 2006 to 2016. There were 744,855 First Nations people with registered or treaty Indian status in 2016, accounting for just over three-quarters (76.2%) of the First Nations population. The other 23.8%, which did not have registered or treaty Indian status, has grown by 75.1% since 2006 to 232,375 people in 2016.

Among the 744,855 First Nations people with registered or treaty Indian status, 44.2% lived on reserve in 2016, while the rest of the population lived off reserve. There was growth for both on reserve (+12.8%) and off reserve (+49.1%) First Nations populations from 2006 to 2016.

# Over half of First Nations people live in the western provinces

The First Nations population was concentrated in the western provinces, with more than half of First Nations people living in British Columbia (17.7%), Alberta (14.0%), Manitoba (13.4%) and Saskatchewan (11.7%). By comparison, 30.3% of the non-Aboriginal population lived in the western provinces.

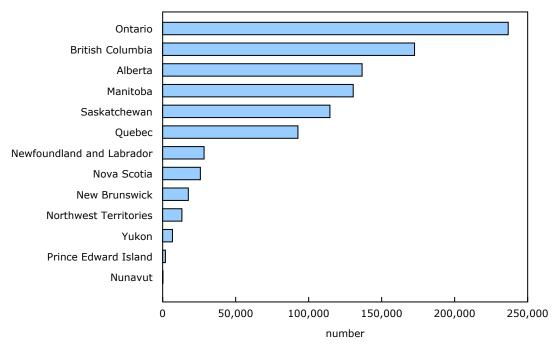
Almost one-quarter (24.2%) of the First Nations population lived in Ontario, the largest share among the provinces, while 9.5% lived in Quebec.

A further 7.5% of the First Nations population lived in the Atlantic provinces and 2.1% lived in the territories.

While First Nations people accounted for 2.8% of the total population of Canada, they accounted for one-tenth of the population in Saskatchewan (10.7%) and Manitoba (10.5%), and almost one-third of the population in the Northwest Territories (32.1%).

First Nations people accounted for a smaller share of the population in Quebec (1.2%), Ontario (1.8%) and the Atlantic provinces (3.2%).

**Chart 2 First Nations population by provinces and territories, Canada, 2016** 



Source(s): Statistics Canada, Census of Population, 2016.

## First Nations population doubles in Atlantic Canada

While the First Nations population in the Atlantic provinces is relatively small (73,655 or 7.5% of the total First Nations population), it more than doubled (+101.6%) from 2006 to 2016. A significant part of this increase most likely stemmed from changes in self-reported identification, that is, people newly identifying as First Nations on the census.

Over this 10-year period, the First Nations population grew by 48.7% in Ontario and 37.5% in Quebec.

While the First Nations population grew at the slowest pace in Western Canada (+32.2%), the region saw the largest total increase in the First Nations population (+134,550) in Canada.

# Ontario has the largest Métis population

Métis hold a unique cultural and historic place among the Aboriginal peoples in Canada, with distinct traditions, culture and language (Michif). Today, the Métis population is present in every province, territory and city in Canada.

There were 587,545 Métis in Canada in 2016, accounting for 1.7% of the total population.

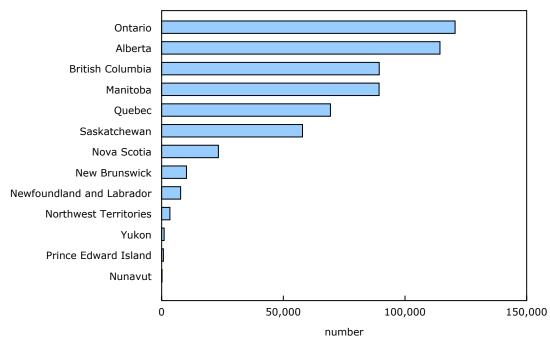
Most (80.3%) of the Métis population lived in Ontario and the western provinces. For the first time, Ontario had the largest Métis population in Canada at 120,585, up 64.3% from 2006 and accounting for one-fifth (20.5%) of the total Métis population.

The Métis population grew by 32.9% in the western provinces from 2006 to 2016, to 351,020 people.

Alberta had the largest Métis population in the western provinces, accounting for 19.5% of the total Métis population. About the same number of Métis lived in Manitoba and British Columbia (15.2%), while Saskatchewan was home to 9.9% of the Métis population.

There were 69,360 Métis living in Quebec in 2016, accounting for 11.8% of the total Métis population. Meanwhile, 7.2% of the Métis population lived in the Atlantic provinces and 0.8% lived in the territories.

Chart 3
Métis population by provinces and territories, Canada, 2016



Source(s): Statistics Canada, Census of Population, 2016.

The Métis population grew at the fastest pace in Quebec (+149.2%) and the Atlantic provinces (+124.3%) from 2006 to 2016. Meanwhile, the Métis population grew by 64.3% in Ontario and by 32.9% in the western provinces. In the territories, the size of the Métis population was relatively unchanged from 10 years earlier.

# Nearly two-thirds of Métis live in a metropolitan area

Of the three Aboriginal groups, Métis were the most likely to live in a city, with 62.6% living in a metropolitan area of at least 30,000 people.

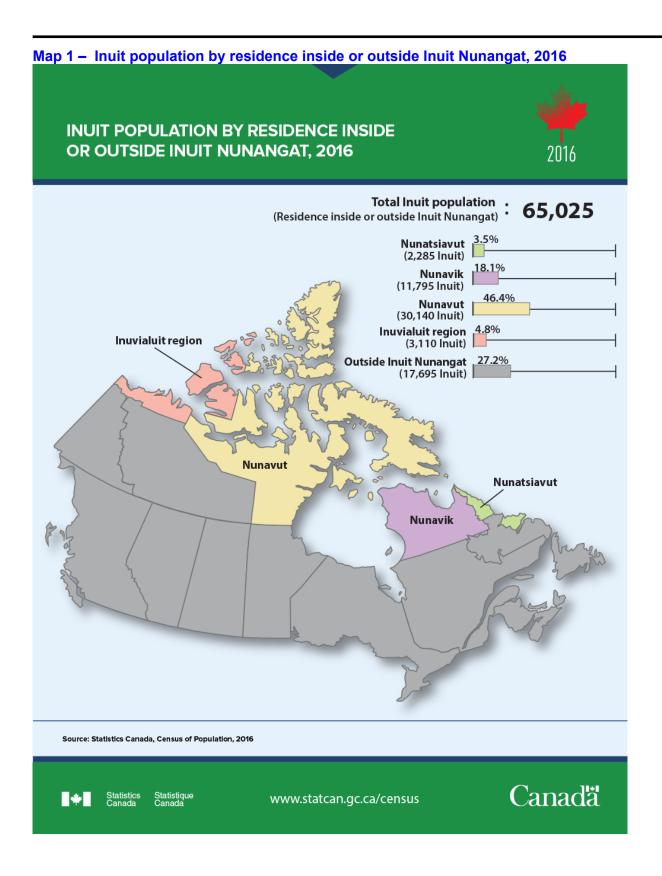
There were eight metropolitan areas with a population of more than 10,000 Métis in 2016: Winnipeg, Edmonton, Vancouver, Calgary, Ottawa–Gatineau, Montréal, Toronto and Saskatoon. Combined, these areas accounted for just over one-third (34.0%) of the entire Métis population.

Winnipeg had the largest Métis population at 52,130 in 2016, up 28.0% from a decade earlier.

# Almost three-quarters of Inuit live in Inuit Nunangat

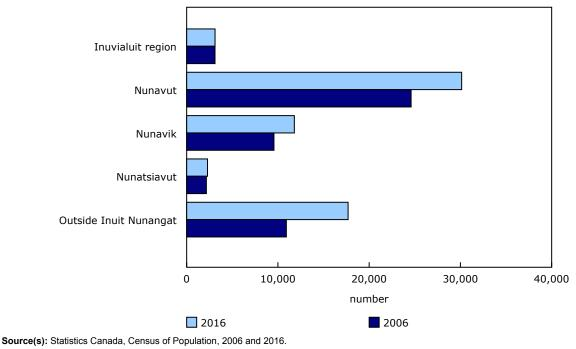
Inuit are the original people of the North American Arctic. In Canada, Inuit have inhabited communities stretching from the westernmost Arctic to the eastern shores of Newfoundland and Labrador for uncounted generations. This area, known as Inuit Nunangat, refers not only to the land, but also to the surrounding water and ice, which Inuit consider to be integral to their culture and way of life. For more information, please visit the Inuit Tapiriit Kanatami website.

There were 65,025 Inuit in Canada in 2016, up 29.1% from 2006. Close to three-quarters (72.8%) of Inuit lived in Inuit Nunangat.



Among Inuit in Inuit Nunangat, the majority (63.7% or 30,140) lived in Nunavut in 2016, while one-quarter (24.9%) lived in Nunavik, whose communities encircle the western, northern and northeastern coastlines of Quebec. Another 6.6% lived in the Inuvialuit region, which is located in the Western Arctic, while 4.8% lived in the communities of Nunatsiavut, along the northeastern coast of Newfoundland and Labrador.

Chart 4 Inuit population by Inuit area of residence, 2006 and 2016



## Inuit population growing inside and outside Inuit Nunangat

From 2006 to 2016, the Inuit population grew by 20.1% inside Inuit Nunangat. Outside of Inuit Nunangat, the Inuit population grew by 61.9%.

Among the four regions of Inuit Nunangat, the Inuit population grew the fastest in Nunavik (+23.3%) and Nunavut (+22.5%) over the 10-year period. In Nunatsiavut, the Inuit population grew by 6.0%, while in the Inuvialuit region the population was relatively unchanged.

Outside of Inuit Nunangat, the highest proportion of Inuit lived in the Atlantic provinces (30.6%). Most Inuit in the Atlantic provinces lived in Newfoundland and Labrador (23.5%), which accounted for almost one-quarter of the population of Inuit outside of Inuit Nunangat.

Over one in five Inuit (21.8%) outside of Inuit Nunangat lived in Ontario, while 28.7% lived in the western provinces. Just over 1in 10 (12.1%) lived in Quebec, while 6.8% lived in the Northwest Territories (not including the Inuvialuit region) and Yukon.

Many Inuit, outside of those living in Inuit Nunangat, lived in a city. Outside of Inuit Nunangat, 56.2% of Inuit lived in a metropolitan area of at least 30,000 people. Of Inuit living outside of Inuit Nunangat, the largest Inuit populations were in Ottawa-Gatineau (1,280), Edmonton (1,110) and Montréal (975).

# The Aboriginal population living in metropolitan areas is growing

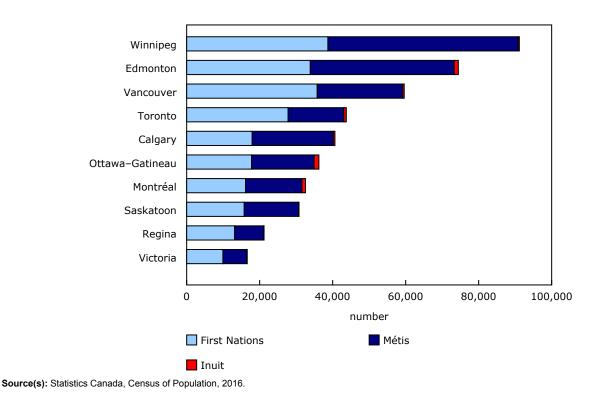
The increase in the urban population of Aboriginal peoples has been taking place for decades in Canada. This change has often been misunderstood simply as the movement by First Nations people away from reserves and into cities. In fact, the First Nations population continues to grow both on and off reserve.

Like the overall population growth of First Nations people, Métis and Inuit, the urbanization of Aboriginal peoples in Canada is due to multiple factors—including demographic growth, mobility and changing patterns of self-reported identity.

In 2016, 867,415 Aboriginal people lived in a metropolitan area of at least 30,000 people, accounting for over half (51.8%) of the total Aboriginal population. From 2006 to 2016, the number of Aboriginal people living in a metropolitan area of this size increased by 59.7%.

The census metropolitan areas (CMAs) of Winnipeg (92,810), Edmonton (76,205), Vancouver (61,460) and Toronto (46,315) had the largest Aboriginal populations. Among all CMAs, Aboriginal people accounted for the highest proportion of the population in Thunder Bay (12.7%), Winnipeg (12.2%) and Saskatoon (10.9%).

Chart 5
Number of First Nations people, Métis and Inuit by selected census metropolitan areas, 2016



The Aboriginal population more than doubled in seven CMAs from 2006 to 2016: St. John's, Halifax, Moncton, Québec, Saguenay, Sherbrooke and Barrie. Among all CMAs, the Aboriginal population grew the fastest in St. John's (+237.3%), Halifax (+199.0%) and Moncton (+197.9%).

Over the same period, Aboriginal population growth was slowest in Regina (+26.4%), Winnipeg (+37.1%) and Saskatoon (+45.4%). However, even in Regina, where Aboriginal population growth was the slowest among all CMAs, the Aboriginal population grew at a faster pace than the non-Aboriginal population.

# Aboriginal children more likely to live in a family with at least one grandparent

Understanding the characteristics of young children aged 0 to 4 years is important, as early childhood experiences influence not only current but also future well-being.

There were 145,645 Aboriginal children aged 0 to 4 years enumerated in the 2016 Census, accounting for 8.7% of the total Aboriginal population. Of this group, 60.1% lived with two parents.

Just over one-third (34.0%) of Aboriginal children aged 0 to 4 years lived with a lone parent. First Nations children aged 0 to 4 years (38.9%) were the most likely to live with a lone parent, followed by Métis (25.5%) and Inuit (26.5%) children in the same age group. However, many children living with a lone parent also lived with grandparent(s). In 2016, 10.5% of Aboriginal children aged 0 to 4 were living with a lone parent and grandparent(s).

About one in six (17.9%) Aboriginal children aged 0 to 4 lived with grandparent(s) in 2016, either with a parent present or without. Inuit children in this age group were most likely to live with grandparent(s) (22.8%), followed by First Nations (21.2%) and Métis (10.5%) children.

For more information on the family characteristics of young Aboriginal children, see the article "Diverse family characteristics of Aboriginal children aged 0 to 4".

# More than 70 Aboriginal languages reported

Language both shapes and is shaped by the culture to which it belongs. Aboriginal languages—grouped into 12 language families—have been central to the history of First Nations people, Métis and Inuit in Canada and continue to play a vital role to this day.

There is a great diversity of Aboriginal languages in Canada. There were more than 70 distinct Aboriginal languages reported in the 2016 Census, more than 30 of which had at least 500 speakers.

There were 260,550 Aboriginal people who could speak an Aboriginal language in 2016, up 3.1% from 2006.

In general, the number of First Nations people, Métis and Inuit who could speak an Aboriginal language was higher than the number with an Aboriginal mother tongue. This suggests that people are learning an Aboriginal language as a second language.

The article "The Aboriginal languages of First Nations people, Métis and Inuit" contains more information on the diversity of Aboriginal languages in Canada.

#### Note to readers

#### Definitions, concepts and methods

The Aboriginal population is defined in this article using the concept of Aboriginal identity.

Please refer to the Dictionary, Census of Population, 2016, for additional information on the census variables.

For more information on the projected growth of the Aboriginal population, see the publication Projections of the Aboriginal population and households in Canada, 2011 to 2036.

Data in this document showing changes in percentages and proportions from 2006 to 2016 have been adjusted to account for incompletely enumerated Indian reserves in 2006 and/or 2016. There were 14 incompletely enumerated reserves in 2016, which was down from 2006 and from 2011.

When comparing data on Aboriginal people from the 2016 Census of Population to previous cycles, several factors should be taken into account. Among these are differences in methodology, changes to the wording and format of Aboriginal questions, legislative changes and differences in the list of incompletely enumerated reserves.

Along with these factors, some people, for a variety of reasons, report their Aboriginal identity differently from one data collection period to another.

For additional information, please refer to Guide to the Census of Population, 2016.

#### 2016 Census of Population products and releases

Today, Statistics Canada is releasing the fifth set of results from the 2016 Census of Population. These results focus on Aboriginal peoples, immigration and ethnocultural diversity, and housing in Canada.

Several 2016 Census products are also available today on the Census Program web module. This web module has been designed to provide easy access to census data, free of charge. Information is organized into broad categories, including analytical products, data products, reference materials, geography and a video centre.

Analytical products include three articles from the Census in Brief series that focus on the Aboriginal population. The first article examines family characteristics of Aboriginal children aged 0 to 4 years and is entitled Diverse family characteristics of Aboriginal children aged 0 to 4. Meanwhile, The housing conditions of Aboriginal people in Canada examines housing suitability and dwellings in need of repairs. Finally, The Aboriginal languages of First Nations people, Métis and Inuit examines the diversity of Aboriginal languages in Canada.

Data products include the Aboriginal population counts for a wide range of standard geographic areas, available through the Data tables, Census Profile and Highlight tables.

In addition, the Focus on Geography Series provides data and highlights on key topics found in this Daily release and in the Census in Brief articles at various levels of geography.

Reference materials contain information to help understand census data. They include the Guide to the Census of Population, 2016, which summarizes key aspects of the census, as well as response rates and other data-quality information. They also include the Census Dictionary, which defines census concepts and variables, and the Aboriginal Peoples Reference Guide, which explains census concepts and changes made to the 2016 Census. This reference guide also includes information about data quality and historical comparability, and comparisons with other data sources. Both the Dictionary and the Guide to the Census of Population are updated with additional information throughout the release cycle.

Geography-related 2016 Census Program products and services can be found under Geography. These include GeoSearch, an interactive mapping tool.

An infographic entitled The Aboriginal population in Canada, 2016 Census of Population illustrates the demographic growth of the First Nations, Métis and Inuit populations and touches on Aboriginal languages in Canada.

The public is also invited to chat with our experts about Aboriginal peoples on Monday October 30, 2017 from 12:30 to 1:30 p.m., Eastern Time.

Over the coming months, Statistics Canada will continue to release results from the 2016 Census of Population, and provide an even more comprehensive picture of the Canadian population. Please see the 2016 Census Program release schedule to find out when data and analysis on the different topics will be released throughout 2017, and regularly consult the Census Program web module for the release of additional products.

#### Definitions, data sources and methods: survey number 3901.

For more information, or to enquire about the concepts, methods or data quality of this release, contact us (toll-free 1-800-263-1136; 514-283-8300; **STATCAN.infostats-infostats.STATCAN@canada.ca**) or Media Relations (613-951-4636; **STATCAN.mediahotline-ligneinfomedias.STATCAN@canada.ca**).